







### **Important Notice**

The offer of debt securities by Meridian Energy Limited (Meridian or the Issuer) is made in reliance upon the exclusion in clause 19 of schedule 1 of the Financial Markets Conduct Act 2013 (FMCA).

The offer of Meridian's fixed rate bonds (2023 Bonds) is an offer of bonds that have identical rights, privileges, limitations and conditions (except for the interest rate and maturity date) as Meridian's \$75,000,000 unsecured, unsubordinated, fixed rate, interest bearing bonds maturing on 16 March 2017 which are currently quoted on the NZX Debt Market under the ticker code MELO20 (Existing Bonds). The 2023 Bonds are of the same class as the Existing Bonds for the purposes of the FMCA and the Financial Markets Conduct Regulations 2014.

The Issuer is subject to a disclosure obligation that requires it to notify certain material information to NZX Limited (NZX) for the purpose of that information being made available to participants in the market and that information can be found by visiting www.nzx.com/companies/MEL.

The Existing Bonds (MELO20) are the only debt securities of Meridian's that are currently quoted and of the same class as the 2023 Bonds.

Investors should look to the market price of the Existing Bonds (MELO20) (which have a fixed interest rate of 7.55% per annum) to find out how the market assesses the returns and risk premium for those bonds.

This document does not constitute a recommendation by the Issuer, ANZ Bank New Zealand Limited (Lead Manager and Organising Participant), First New Zealand Capital Securities & Forsyth Barr Limited (together Co-Managers), Trustees Executors Limited (Supervisor), nor any of their respective directors, officers, employees, affiliates or agents to subscribe for, or purchase, any of the 2023 Bonds. To the extent permitted by law, none of the Issuer, Lead Manager, Co-Managers or Supervisor nor any of their respective directors, officers, employees, affiliates or agents accept any liability whatsoever for any loss arising from this document or its contents, or otherwise in connection with the offer or any person's investment in these 2023 Bonds.

This document is for preliminary information purposes only and is not an offer to sell or the solicitation of an offer to purchase or subscribe for the 2023 Bonds and no part of it shall form the basis of or be relied upon in connection with any contract or commitment whatsoever. The information in this document is given in good faith and has been obtained from sources believed to be reliable and accurate at the date of preparation, but its accuracy, correctness and completeness cannot be guaranteed.

A terms sheet (Terms Sheet) has been prepared by the Issuer in respect of the offer of the 2023 Bonds, which sets out how 2023 Bonds may be applied for.

Application has been made to NZX for permission to quote the 2023 Bonds on the NZX Debt Market and all the requirements of NZX relating thereto that can be complied with on or before the distribution of the Terms Sheet have been duly complied with. However, NZX accepts no responsibility for any statement in this document. NZX is a licensed market operator, and the NZX Debt Market is a licensed market under the FMCA.

## **Agenda**

- New Zealand Electricity Market
- About Meridian
   The business
   Generation assets
   Retail business
   Current strategic focus
   Recent financial performance
   Capital management
   Funding
   Credit rating
- The OfferKey terms, dates and process
- Investment Highlights



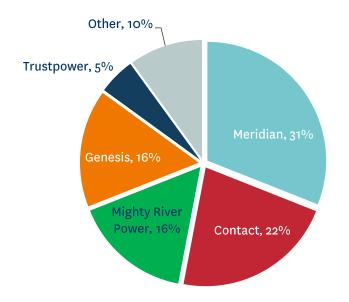


# **New Zealand Electricity Market**

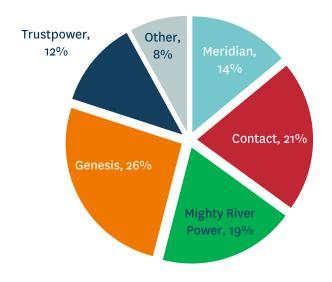


### **New Zealand electricity market structure**

#### GENERATION MARKET SHARE BY VOLUME (GWH)



# RETAIL MARKET SHARE BY CUSTOMER NUMBERS (ICPs)



Vertical integration is the dominant strategy

### The New Zealand market

- Modest demand growth in last six months
- Growth in most regions and sectors (except industrial)
- 600MW of thermal plant closure has occurred in the last 6 months
- Market is working through implications of completed and planned thermal plant closure
- 2019 ASX prices are only trading around 4% above 2018 prices, demonstrating confidence a market solution will be successful
- Meridian is confident in the management of its own risk position
- High retail competition now has to be seen as a permanent feature
- Currently expecting Electricity Authority to clearly signal proposed final transmission pricing methodology decision by 31 March 2016

#### NATIONAL DEMAND GWh

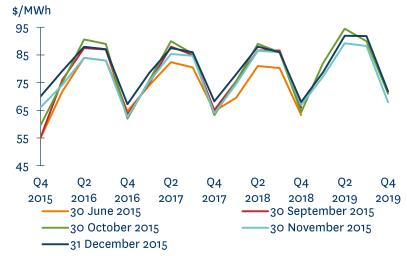


source: Transpower, Meridian

year on year

change

#### OTAHUHU ASX FUTURES SETTLEMENT PRICE



MERIDIAN ENERGY 2016 Retail Bond Offer

### **Tiwai Point smelter**

- Meridian's largest customer circa 37% of Meridian's New Zealand generation and circa 12% of New Zealand's production
- Current trading environment for the aluminium industry is difficult
- USD aluminium prices have fallen 10% since the middle of 2015
- Price premia have stablised from declines in the first half of 2015
- Little additional relief for NZAS from a fluctuating NZD USD cross rate
- Announcements of closure of significant US smelting capacity in 2015, however the oversupplied Chinese market is the key driver
- Forecast global demand growth has moderated
- TPM may potentially provide significant cost upside for NZAS



source: London Metal Exchange

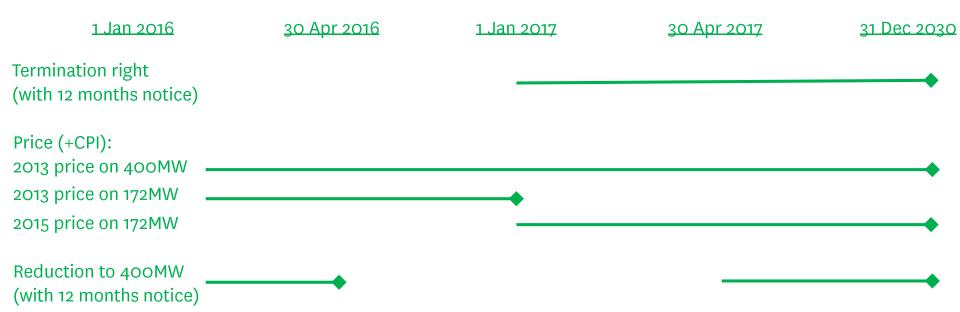
#### **NZD USD CROSS RATE**



source: Reuters

### **Tiwai Point smelter contract**

- Contract terms (other than price) similar to those previously agreed
- Price on 400MW unchanged from 2013 variation, higher price on 172MW from 1 January 2017
- Window to give 12 months notice to reduce to 400MW extended to 1 April 2016, then any time after 30 April 2017
- Other generators provided back to back cover of varying quantity and tenure



# **Meridian Energy**



### **About Meridian**

### Vertically integrated renewable energy generator and retailer

New Zealand's largest generator from purely renewable resources – hydro and wind

Supplying more than 30% of New Zealand's electricity

Electricity retailer to over 337,000 customers in New Zealand and Australia



Flexible plant with New Zealand's largest hydro storage

Long life assets with low operating costs

Benchmark operational efficiency and low capital needs

#### Seven wind farms

More than a decade of construction and operational experience

Future development options in
 New Zealand

MERIDIAN ENERGY LIMITED 2016 Retail Bond Offer






# Meridian's generation assets







### Meridian's retail business

#### Meridian

Renewable brand position

Sells into all market segments

Market leader in agri business

Improving performance is a source of future value





### Powershop

Innovative, online offer

High customer satisfaction –exceeding 90%

Now launched in Australia

Providing platform services to UK retailer





## Meridian's current strategic focus

# Maintaining an open market in which we can compete effectively

- Transmission pricing
- Renewable Energy Target
- Thermal retirements

# Protecting and maximising generation asset and wholesale position

- Agreed position on water use with main competing interests including enhanced storage
- Reducing exposure to NZAS
- Improving asset yield while maintaining low stay in business capex

### Close known retail profit gap

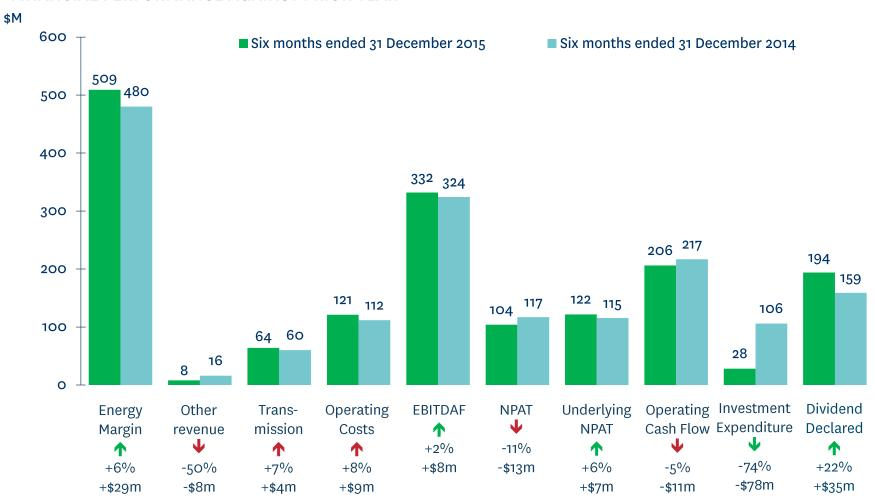
- Efficiency full smart meter rollout and investment in self service
- Service significantly improved service statistics
- Price focus on higher profitability segments and shift in comparative price position

### Opportunities for earnings growth

- Powershop Australia
- Powershop in the Northern Hemisphere
- NZ renewable pipeline

## **Financial performance**

#### FINANCIAL PERFORMANCE AGAINST PRIOR YEAR



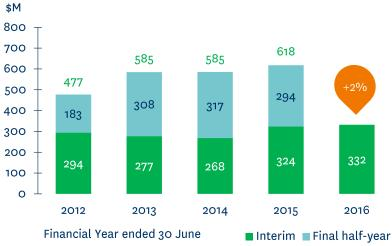
### **Key financial metrics**

SUMMARY GROUP BALANCE SHEET	30 Jun 2013 \$M	30 Jun 2014 \$M	30 Jun 2015 \$M	31 Dec 2015 \$M
Total Assets	7,737	7,590	7,661	7,628
Total Liabilities	3,049	2,956	2,913	3,104
Equity	4,688	4,634	4,748	4,524
Debt	1,180	1,092	1,076	1,200
RATIOS & MULTIPLES				
Debt/(Debt+Equity)	20%	20%	18%	20%
Net Debt/EBITDAF (x)	1.6	1.8	1.7	1.8
EBITDAF/Interest Cover (x)	5.0	6.8	7.6	8.0

### **CASH FLOW FROM OPERATING ACTIVITIES** \$M



#### REPORTED EBITDAF1



<sup>1</sup>Earnings before interest, taxation, depreciation, amortisation, changes in fair value of hedges and other significant items

#### **INVESTMENT EXPENDITURE**



### **Dividend policy and capital management**

- Dividend policy set to return 75%-90% of free cash flow
- Board approved a capital management programme to return capital to shareholders
- Programme will go ahead on the basis that Meridian does not receive a termination notice from NZAS, or any material change to the company's financial position
- Targeting a progressive return of a further \$625m over the next 5 years.
   This commenced in August 2015
- Mechanism for this additional return will be considered on an ongoing basis





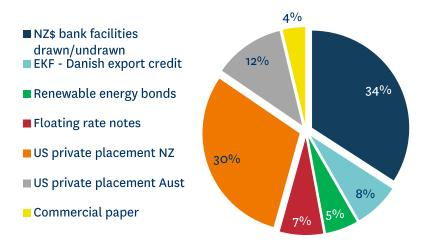
## **Funding**

- Total borrowings as at 31 December
   2015 of \$1,200m
- Committed bank facilities of \$630m as at 31 December 2015, of which \$325m were undrawn
- Minimum headroom required in addition to forecast requirements is NZ\$200m
- 2016 retail bond issue proceeds to refinance April 2016 USPP maturity
- Last Meridian retail bond issue was 2010 (\$200m)
- Next capital market maturity is March 2017 (\$75m retail bond)





#### **SOURCES OF FUNDING AS AT 31 December 2015**



### **Credit rating and bond covenants**

#### Standard and Poor's BBB+/Stable

Rating supported by strong market position as New Zealand's largest electricity generator

Modest capital expenditure over the medium term absent any compelling investment proposition

Adequate headroom in credit metrics for the rating, expected to be managed through capital management subject to hydrological conditions, and positive free operating cash flow

Rating reaffirmed in Aug-2015

Key Metrics	Debt/EBITDA

BBB+ Stable outlook 2.0-2.5X

BBB+ Downside scenario > 2.8x sustained basis

BBB+ Upside scenario < 2.ox commitment to maintain

31 December 2015 1.8X

Meridian targets a long term credit rating of BBB+

#### Bond Covenants – consistent across capital providers

31 December 2015

Debt/(Debt + Equity) = < 55% 20%

EBITDA/Interest  $\Rightarrow$  2.5X 8.0X

# **The Offer**



### **KEY TERMS OF THE OFFER**

Issuer	Meridian Energy Limited
Description of the Debt Securities	Direct, unsecured unsubordinated fixed rate bonds
Guarantee	The Bonds are guaranteed by various subsidiaries of Meridian, that are members of the Guaranteeing Group
Purpose	General corporate purposes
Issue Amount	Up to \$100,000,000 with the ability to accept oversubscriptions up to \$50,000,000
Maturity Date	Tuesday, 14 March 2023
Interest Rate	Equal to the sum of the Base Rate plus the Issue Margin, on the Rate Set Date
Indicative Issue Margin	1.60% to 1.75% p.a
Interest Payments	Semi-annual in arrear in equal amounts on 14 March and 14 September of each year up to and including the Maturity Date, commencing 14 September 2016
Brokerage	0.50% brokerage and 0.25% firm commitments
Denominations	Minimum denomination of \$5,000 with multiples of \$1,000 thereafter

### **KEY TERMS OF THE OFFER (cont.)**

Issuer	Meridian Energy Limited
Listing	Application has been made to NZX to quote the Bonds on the NZX Debt Market under the code MELo30
Issue Credit Rating	BBB+ (Standard & Poor's) <sup>1</sup>
Financial covenants	The Trust Documents contain the following financial covenants:  (a) EBITDA / Interest => 2.5x (b) Debt / (Debt plus Equity) <= 55% (c) Minimum Equity NZ\$1,250,000,000 (d) Total Tangible Assets (TTA) of the Guaranteeing Group => 80% TTA of the Group.  (Refer to the Trust Deed for further detail including calculations and relevant testing periods)
Negative pledge	Trust Deed contains a negative pledge. No Guaranteeing Group Member will create or permit to arise or subsist any Security Interest over its assets except under certain limited exceptions

<sup>&</sup>lt;sup>1</sup>A rating is not a recommendation by any rating organisation to buy, sell or hold the 2023 Bonds. The above credit rating is current as at the date of this Presentation and may be subject to suspension, revision or withdrawal at any time by Standard & Poor's.

### **KEY DATES AND PROCESS**

Date	
1 March	Offer open
1 – 3 March	Roadshow –Wellington, Auckland, Dunedin and Christchurch (plus conference call)
7 March	Offer closes – bids due 12pm
7 March	Allocations and rate set
14 March	Issue Date
15 March	Expected Quotation Date

# **Investment Highlights**



MERIDIAN ENERGY LIMITED 2016 Retail Bond Offer

## **Investment Highlights**





- New Zealand's largest hydro generator and wind farm operator
- 100% renewable, low operating cost generation
- Vertically integrated generation and retail operations
- Strong and stable operating cash flows

- Strong credit metrics supporting BBB+ credit rating
- Modest capital expenditure over the medium term
- Crown majority shareholding

# **Questions?**



### **Disclaimer**

The information in this presentation was prepared by Meridian Energy with due care and attention. However, the information is supplied in summary form and is therefore not necessarily complete, and no representation is made as to the accuracy, completeness or reliability of the information. In addition, neither the company nor any of its directors, employees, shareholders nor any other person shall have liability whatsoever to any person for any loss (including, without limitation, arising from any fault or negligence) arising from this presentation or any information supplied in connection with it.

This presentation may contain forward-looking statements and projections. These reflect Meridian's current expectations, based on what it thinks are reasonable assumptions. Meridian gives no warranty or representation as to its future financial performance or any future matter. Except as required by law or NZX or ASX listing rules, Meridian is not obliged to update this presentation after its release, even if things change materially.

This presentation does not constitute financial advice. Further, this presentation is not and should not be construed as an offer to sell or a solicitation of an offer to buy Meridian Energy securities and may not be relied upon in connection with any purchase of Meridian Energy securities.

This presentation may contain a number of non-GAAP financial measures, including, EBITDAF, Underlying NPAT and gearing. Because they are not defined by GAAP or IFRS, Meridian's calculation of these measures may differ from similarly titled measures presented by other companies and they should not be considered in isolation from, or construed as an alternative to, other financial measures determined in accordance with GAAP. Although Meridian believes they provide useful information in measuring the financial performance and condition of Meridian's business, readers are cautioned not to place undue reliance on these non-GAAP financial measures.

The information contained in this presentation should be considered in conjunction with Meridian's annual report for the year ended 30 June 2015 and interim report for the 6 months ended 31 December 2015 available at:

http://www.meridianenergy.co.nz/investors/

All currency amounts are in New Zealand dollars unless stated otherwise.