



MONTHLY OPERATING REPORT



MAY 2019



MAY HIGHLIGHTS

In the month to 13 June 2019, national hydro storage increased from 107% to 122% of historical average

South Island storage sat at 129% of average and North Island storage at 78% of average on 13 June 2019

Meridian's May 2019 monthly total inflows were 165% of historical average Meridian's Waitaki catchment storage at the end of May 2019 was 126% of historical average

Storage in Meridian's Waiau catchment was above average at the end of May 2019

National electricity demand in May 2019 was 2.0% lower than the same month last year

Meridian made calls on load under the Genesis Swaption in May and early June 2019

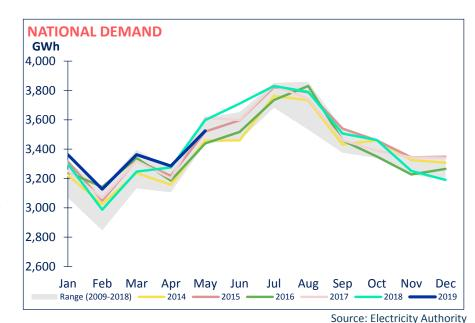
May 2019 was the third warmest May on record with warmer than average conditions across the whole country. Rainfall was well above average in the western and lower South Island and below average for much of the North Island

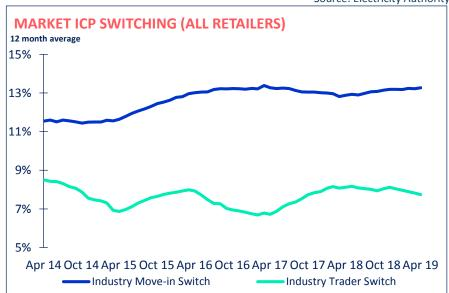
New Zealand Aluminium Smelter's load during May 2019 was below the contract level of 622MW

Meridian's retail sales volumes in May 2019 were 8.5% higher than May 2018

MARKET DATA

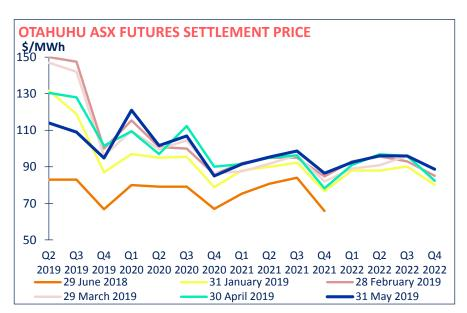
- National electricity demand in May 2019 was 2.0% lower than the same month last year
- May 2019 was the third warmest May on record with warmer than average conditions across the whole country.
 Rainfall was well above average in the western and lower South Island and below average for much of the North Island
- Demand in the last 12 months was 0.7% higher than the preceding 12 months
- New Zealand Aluminium Smelter's load during May 2019 was below the contract level of 622MW
- 12-month average switching rate of customers changing retailers but not moving ("trader" switch) was 7.7% at the end of April 2019
- 12-month average switching rate of customers moving and changing retailers ("move-in" switch) was 13.3% at the end of April 2019

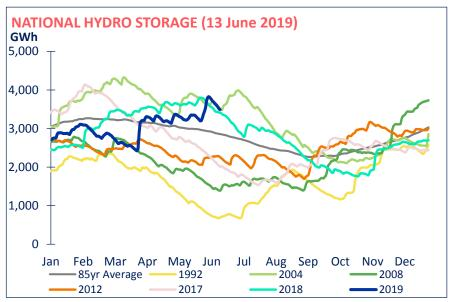




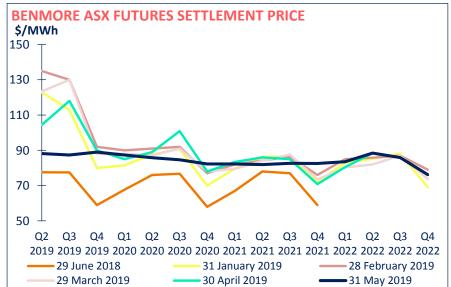
MARKET DATA

- May 2019 saw near-term ASX prices fall as South Island hydro storage continued to increase
- National storage increased from 107% of average on 10 May 2019 to 122% of average on 13 June 2019
- South Island storage increased to 129% of historical average on 13 June 2019. North Island storage increased to 78% of average





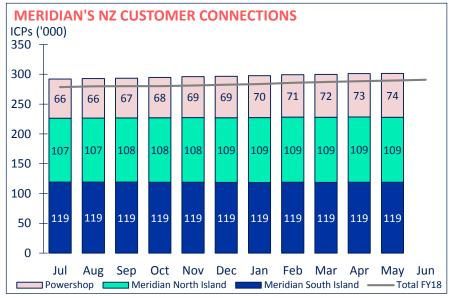
Source: NZX

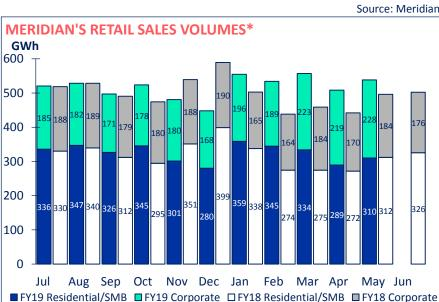


Source: ASX

Source: ASX

- Meridian's New Zealand customer connection numbers rose 0.1% during May 2019 and have risen 3.7% since June 2018
- Retail sales volumes in May 2019 were 8.5% higher than May 2018
- Compared to May 2018, residential/SMB sales volumes decreased by 0.6% and corporate sales volumes increased by 24.0%
- To date this financial year, retail sales volumes are 3.9% higher than same period last year
- This reflects a 2.2% increase in residential/SMB sales volumes and a 6.9% increase in corporate sales volumes

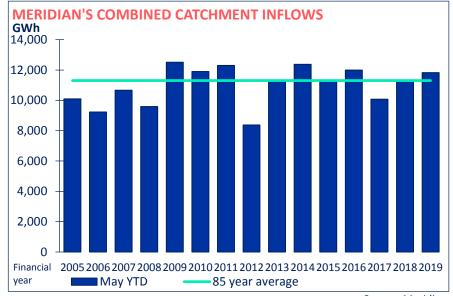




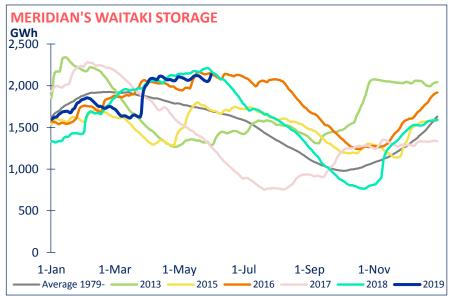
Source: Meridian

^{*}excludes volumes sold to New Zealand Aluminium Smelters and CFDs

- May 2019 monthly inflows were 165% of historical average
- To date this financial year, inflows are 105% of historical average
- Meridian's Waitaki catchment storage moved from 2,108GWh to 2,134GWh during May 2019
- Waitaki storage at the end of May 2019 was 126% of historical average and 2% lower than the same time last year
- Storage in Meridian's Waiau catchment was above average at the end of May 2019

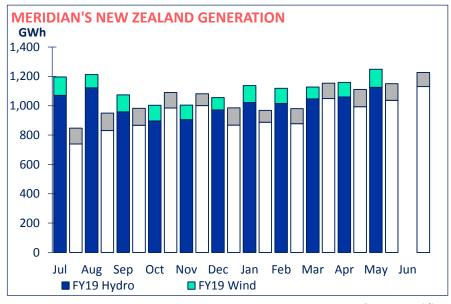


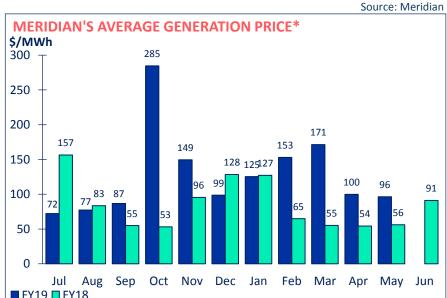
Source: Meridian



Source: Meridian

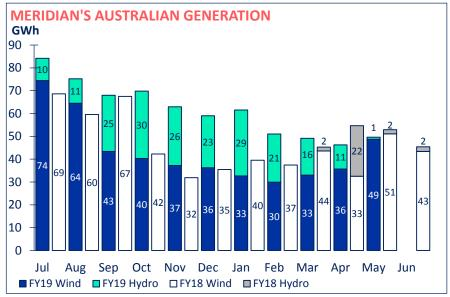
- Meridian's New Zealand generation in May 2019 was 8.5% higher than the same month last year, reflecting higher hydro generation and wind generation
- To date this financial year, Meridian's New Zealand generation is 9.2% higher than the same period last year, reflecting higher hydro generation and lower wind generation
- The average price Meridian received for its generation in May 2019 was 71.9% higher than the same month last year
- The average price Meridian paid to supply contracted sales in May 2019 was 76.6% higher than the same month last year
- To date this financial year, the average price Meridian received for its generation is 53.5% higher than the same period last year and the average price paid to supply contracted sales is 55.6% higher



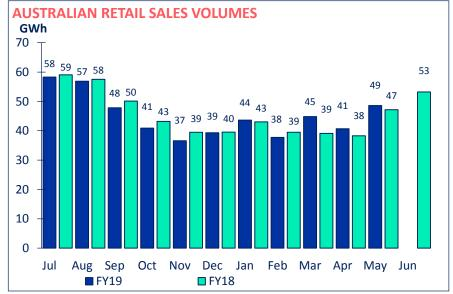


^{*}price received for Meridian's physical generation

- Meridian's Australian generation in May 2019 was 6.3% lower than the same month last year
- To date this financial year, Australian generation is 26.5% higher than the same period last year
- Australian retail electricity sales volumes in May 2019 were 3.0% higher than the same month last year
- To date this financial year, Australian retail electricity sales volumes are 0.1% lower than the same period last year



Source: Meridian



Source: Meridian

						Toothotes
	MAY 2019 MONTH	MAY 2018 MONTH	APRIL 2019 MONTH	MARCH 2019 MONTH	11 MONTHS TO MAY 2019	11 MONTHS TO MAY 2018
New Zealand contracted sales ¹						
Retail contracted sales volume (GWh)	538	496	508	557	5,692	5,479
Average retail contracted sales price (\$/MWh)	\$112.7	\$112.5	\$105.4	\$101.3	\$104.0	\$104.1
NZAS sales volume (GWh)	463	426	448	463	4,863	4,599
Sell side derivative volumes ² (GWh)	168	244	168	187	2,111	1,998
Wholesale contracted sales average price ³ (\$/MWh)	\$72.3	\$62.5	\$73.0	\$80.3	\$69.4	\$59.6
Total New Zealand customer connections ⁴	301,508	289,431	301,230	299,905		
New Zealand generation						
Hydro generation volumes (GWh)	1,125	1,037	1,060	1,046	11,194	10,135
Wind generation volumes (GWh)	123	113	99	81	1,143	1,166
Total generation volumes (GWh)	1,248	1,150	1,159	1,128	12,337	11,301
Average generation price ⁵ (\$/MWh)	\$96.5	\$56.1	\$99.8	\$171.5	\$126.1	\$82.2
Acquired generation volume ⁶ (GWh)	149	169	144	186	1,827	2,061
Cost of acquired generation (\$/MWh)	\$66.3	\$63.2	\$65.0	\$71.2	\$68.0	\$68.0
Acquired generation revenue average price (\$/MWh)	\$101.9	\$56.5	\$103.1	\$168.4	\$138.8	\$87.2
Future contract close outs (\$M)	-\$0.4	-\$0.2	-\$1.1	-\$2.8	-\$7.9	-\$3.5
Contracted sales supply volumes (GWh)	1,209	1,191	1,154	1,237	12,989	12,361
Cost to supply contracted sales (\$/MWh)	\$103.2	\$58.4	\$105.9	\$175.9	\$135.5	\$87.1

	MAY 2019 MONTH	MAY 2018 MONTH	APRIL 2019 MONTH	MARCH 2019 MONTH	11 MONTHS TO MAY 2019	11 MONTHS TO MAY 2018
Australia						
Wind generation volumes (GWh)	49	51	36	33	476	510
Hydro generation volumes (GWh)	1	2	11	16	201	26
Retail contracted electricity sales volume (GWh)	49	47	41	45	495	496
Retail contracted gas sales volume (TJ)	102	0	25	13	301	0
Powershop electricity customer connections ⁷	108,332	97,704	106,240	104,450		
Powershop gas customer connections ⁸	21,426	29	19,990	18,225		

Footnotes

- 1. Contracted sales volumes and volume weighted average price received from contracted customers less distribution costs
- 2. Derivatives sold excluding the sell-side of virtual asset swaps
- 3. Average price of both NZAS sales volume and sell side derivative volumes
- 4. Meridian Retail and Powershop New Zealand installation control points (ICPs), excluding vacants
- 5. Volume weighted average price received for Meridian's physical generation
- 6. Over the counter and ASX contracts excluding the buy-side of virtual asset swaps
- 7. Financially responsible market participants, excluding vacants
- 8. Meter installation registration numbers

FY19 OPERATING INFORMATION

	Jul	Aug	Sep	Oct	Nov	Dec	Jan	Feb	Mar	Apr	May	Jun
	2018	2018	2018	2018	2018	2018	2019	2019	2019	2019	2019	2019
New Zealand Contracted Sales												
Retail contracted sales volume (GWh)	521	529	497	524	481	448	555	534	557	508	538	
Average retail contracted sales price (\$/MWh)	\$113.1	\$110.7	\$106.7	\$98.3	\$98.5	\$95.5	\$98.2	\$102.0	\$101.3	\$105.4	\$112.7	
NZAS sales volume (GWh)	426	426	411	439	444	463	463	418	463	448	463	
Sell side derivative volumes (GWh)	386	196	140	149	146	217	157	196	187	168	168	
Wholesale contracted sales average price (\$/MWh)	\$63.9	\$58.5	\$58.0	\$65.9	\$72.7	\$68.9	\$69.4	\$80.6	\$80.3	\$73.0	\$72.3	
Total New Zealand customer connections	292,091	292,906	293,386	294,695	296,064	296,532	297,621	299,351	299,905	301,230	301,508	
New Zealand Generation												
Hydro generation volume (GWh)	1,070	1,123	959	897	905	972	1,022	1,015	1,046	1,060	1,125	
Wind generation volume (GWh)	126	90	115	107	99	83	116	104	81	99	123	
Total generation volume (GWh)	1,196	1,213	1,074	1,004	1,004	1,055	1,138	1,119	1,128	1,159	1,248	
Average generation price (\$/MWh)	\$72.1	\$77.2	\$86.8	\$284.6	\$149.5	\$98.8	\$125.3	\$153.1	\$171.5	\$99.8	\$96.5	
Acquired generation volume (GWh)	170	167	147	200	190	177	155	142	186	144	149	
Cost of acquired generation (\$/MWh)	\$65.7	\$63.1	\$62.5	\$77.7	\$74.7	\$61.7	\$69.3	\$66.6	\$71.2	\$65.0	\$66.3	
Acquired generation revenue average price (\$/MWh)	\$74.5	\$80.8	\$87.9	\$290.6	\$180.8	\$104.6	\$127.7	\$157.7	\$168.4	\$103.1	\$101.9	
Future contract close outs (\$m)	-0.1	-0.3	-0.6	-0.5	-0.5	-0.5	-0.4	-0.7	-2.8	-1.1	-0.4	
Contracted sales supply volume (GWh)	1,353	1,181	1,079	1,142	1,098	1,148	1,201	1,186	1,237	1,154	1,209	
Cost to supply contracted sales (\$/MWh)	\$77.0	\$84.9	\$92.5	\$294.4	\$160.4	\$108.7	\$133.3	\$162.9	\$175.9	\$105.9	\$103.2	
Australia												
Wind generation volume (GWh)	74	64	43	40	37	36	33	30	33	36	49	
Hydro generation volume (GWh)	10	11	25	30	26	23	29	21	16	11	1	
Retail contracted electricity sales volume (GWh)	58	57	48	41	37	39	44	38	45	41	49	
Retail contracted gas sales volume (TJ)	4	20	40	41	20	17	9	9	13	25	102	
Powershop electricity customer connections	96,743	96,801	96,657	97,514	98,618	99,368	101,020	102,730	104,450	106,240	108,332	
Powershop gas customer connections	1,179	4,776	7,558	9,577	11,333	12,508	14,309	16,751	18,225	19,990	21,426	

FY18 OPERATING INFORMATION

	Jul	Aug	Sep	Oct	Nov	Dec	Jan	Feb	Mar	Apr	May	Jun
	2017	2017	2017	2017	2017	2017	2018	2018	2018	2018	2018	2018
New Zealand Contracted Sales												
Retail contracted sales volume (GWh)	519	529	491	475	539	589	503	438	459	442	496	502
Average retail contracted sales price (\$/MWh)	\$114.6	\$115.9	\$109.4	\$99.0	\$96.0	\$93.3	\$96.8	\$101.6	\$100.2	\$107.0	\$112.5	\$115.9
NZAS sales volume (GWh)	426	426	411	426	412	426	426	384	426	412	426	412
Sell side derivative volumes (GWh)	95	100	111	142	194	125	182	239	294	272	244	280
Wholesale contracted sales average price (\$/MWh)	\$60.9	\$59.0	\$58.1	\$54.9	\$57.6	\$58.5	\$63.0	\$61.3	\$58.7	\$60.1	\$62.5	\$60.5
Total New Zealand customer connections	278,595	279,967	280,209	280,211	281,314	282,396	283,724	285,611	287,167	288,538	289,431	290,756
New Zealand Generation												
Hydro generation volume (GWh)	739	831	867	985	1,000	867	888	878	1,049	994	1,037	1,131
Wind generation volume (GWh)	108	118	116	106	82	118	80	102	105	118	113	96
Total generation volume (GWh)	847	949	983	1,091	1,082	985	968	980	1,154	1,112	1,150	1,227
Average generation price (\$/MWh)	\$156.5	\$83.4	\$55.0	\$53.1	\$95.5	\$128.4	\$127.2	\$64.8	\$55.2	\$54.3	\$56.1	\$91.1
Acquired generation volume (GWh)	282	206	158	164	178	200	234	156	152	163	169	160
Cost of acquired generation (\$/MWh)	\$77.4	\$70.1	\$62.5	\$60.6	\$64.9	\$69.9	\$75.4	\$65.0	\$63.6	\$63.9	\$63.2	\$63.4
Acquired generation revenue average price (\$/MWh)	\$138.8	\$84.1	\$55.6	\$54.4	\$99.7	\$114.2	\$114.2	\$65.5	\$59.8	\$57.7	\$56.5	\$93.2
Future contract close outs (\$m)	-0.7	-0.6	-0.7	-0.3	0.1	-0.4	-0.3	-0.4	0.0	0.0	-0.2	0.0
Contracted sales supply volume (GWh)	1,067	1,077	1,053	1,054	1,174	1,163	1,140	1,086	1,205	1,150	1,191	1,225
Cost to supply contracted sales (\$/MWh)	\$155.0	\$88.2	\$59.2	\$54.4	\$100.1	\$126.8	\$130.2	\$69.1	\$59.8	\$57.5	\$58.4	\$95.3
Australia												
Wind generation volume (GWh)	69	60	67	42	32	35	40	37	44	33	51	43
Hydro generation volume (GWh)									2	22	2	2
Retail contracted electricity sales volume (GWh)	59	58	50	43	39	40	43	39	39	38	47	53
Retail contracted gas sales volume (TJ)												
Powershop electricity customer connections	97,547	97,465	97,456	97,760	97,828	97,361	97,826	97,499	97,522	97,950	97,704	97,241
Powershop gas customer connections											29	281

GLOSSARY

Acquired generation volumes buy-side electricity derivatives excluding the buy-side of virtual asset swaps

Average generation price the volume weighted average price received for Meridian's physical generation

Average retail contracted sales price volume weighted average electricity price received from retail customers, less distribution costs

Average wholesale contracted sales price volume weighted average electricity price received from wholesale customers, including NZAS

Combined catchment inflows combined water inflows into Meridian's Waitaki and Waiau hydro storage lakes

Cost of acquired generation volume weighted average price Meridian pays for derivatives acquired to supplement generation

Cost to supply contracted sales volume weighted average price Meridian pays to supply contracted customer sales

Contracts for Difference (CFDs) an agreement between parties to pay the difference between the wholesale electricity price and an agreed fixed

price for a specified volume of electricity. CFDs do not result in the physical supply of electricity

Customer connections (NZ) number of installation control points, excluding vacants

FRMP financially responsible market participant, excluding vacants

GWh gigawatt hour. Enough electricity for 125 average New Zealand households for one year

Historic average inflows the historic average combined water inflows into Meridian's Waitaki and Waiau hydro storage lakes over the last 84

years

Historic average storage the historic average level of storage in Meridian's Waitaki catchment since 1979

HVDC high voltage direct current link between the North and South Islands of New Zealand

ICP New Zealand installation control points, excluding vacants

ICP switching the number of installation control points changing retailer supplier in New Zealand, recorded in the month the

switch was initiated

MIRN meter identification reference number

MWh megawatt hour. Enough electricity for one average New Zealand household for 46 days

National demand Electricity Authority's reconciled grid demand www.emi.ea.govt.nz

NZAS New Zealand Aluminium Smelters Limited

Retail sales volumes contract sales volumes to retail customers, including both non half hourly and half hourly metered customers

Sell side derivatives sell-side electricity derivatives excluding the sell-side of virtual asset swaps

Virtual Asset Swaps (VAS)

CFDs Meridian has with Genesis Energy and Mercury. They do not result in the physical supply of electricity